



G65 and **G100**

Diaphragm Meters

The diaphragm meters G65 and G100 are designed for industrial applications. The design is based on high measuring accuracy and a long lifetime and are maintenance free.

This performance is made possible through the principle of two measuring chambers, which are driven by the pressure of the gas. The measured volume is displayed on a numeric totalizer.

KEY BENEFITS

- » Long term accuracy and reliability
- » Robust, maintenance free meter
- » MID approved
- » Wide measuring range
- » Low pressure loss

Technical Specifications

Measuring Range	G65 Qmin 0.65 m³/h Qmax 100 m³/h								
	G100 Qmin 1.00 m³/h Qmax 160 m³/h								
European Metrological Approval (04/22/EC)	Approval N° DE-10-MI002-PTB004 Rev.1								
Temperature Range	Operation temperature: -25°C to +55°C. Storing temperature: -40°C to +70°C.								
Maximum Working Pressure	500 mbar								
High Temperature Loading (HTL)	The meter can be delivered, as an option, with a HTL version PN0.1								
Connections	Double and single flange connections, DN80 for G65 and DN100 for G100								
Totalizer	Equipped with a magnetic coupling, as standard. As an option, a stuffing box version is also available 8-digit index with IP 54 protection UV resistant cover								
Doverso flour dovice	Fitted with a reflecting disc in the first drum to facilitate periodical checks								
Reverse flow device	The meter is equippped with a device which prevents registration of reverse flow								
Housings	Welded (G65 single pipe & G100) or Drawn (G65 double pipe) with powder coating								
Colour	Light grey RAL 7035								



Single Pipe welded type



Double Pipe drawn type



Totaliser with Cyble target



Measuring unit



Totaliser with LF "cable"



Totaliser with Double LF "Binder plug"

TECHNICAL DESIGN

Totaliser

A direct or indirect driven register, depending on the type of coupling between the measuring unit and the index box, indicates the passed volume of gas.

Both index box-constructions are designed in such a way that it's impossible to access the registers without damaging them.

Measuring unit

The measuring unit consists of two chambers with synthetic and gas-tight diaphragms, which is moved by the differential between the inlet and outlet pressure. A transmission gear and a magnetic coupling / stuffing box transfer the reciprocating motion to the mechanical index.

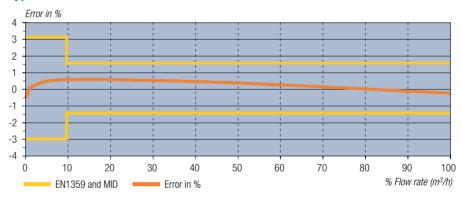
The unit is built in a robust steel coated casing, either drawn or welded.

Accuracy

In accordance with the MID and OIML standards.

In line with MID standards, the tolerance of acceptation is +/-3 % from Qmin to 0.1 Qmax and +/-1.5% from 0.1 Qmax to Qmax.

Typical error curve



Every meter undergoes a 100% inspection for function, accuracy and safety. All meters are EN1359 compliant and have DVGW approval.

LF pulse-emitter

Meter versions with the sardine index box are standard equipped with a LF pulse-emitter.

1 pulse is 0.1m³ (G65) or 1 m³ (G100).

The 4 pins male-connector is fixed in a "D"-hole in the index box. The female contraconnector is supplied with each meter.

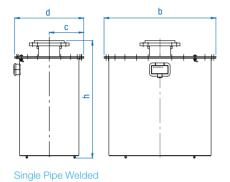
The RF1 index box is available with a permanent magnet in one of the index drums as standard and can be refitted with a pulse transmitter (reed switch).

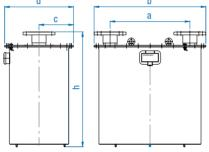
G65-G100 VERTICAL VERSION

Dimensions and Technical Data

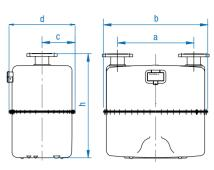
Туре	Nozzle Type	Q min m³/h	Qmax m³/h	Vol. dm ³	Pmax bar	Flange DN	a mm	b mm	c mm	d mm	h mm	Weight kg
G65	Drawn	0.65	100	55	0.5	80	500	700	217	445	687	48
G65	Drawn	0.65	100	55	0.5	80	640	840	216	445	790	52
G65	Welded - EP	0.65	100	55	0.5	80	N/A	700	216	436	737	71
G100	Welded	1	160	123	0.5	100	675	894	257	532	885	105
G100	Welded	1	160	123	0.5	100	710	894	257	532	885	105
G100	Welded - EP	1	160	123	0.5	100	N/A	894	257	532	920	113



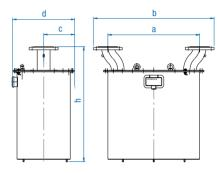




G100 Double Pipe Welded (675)



G65b Double pipe Drawn (500)



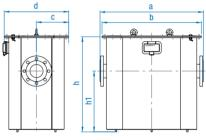
G100 Double Pipe Welded (710)

G65 HORIZONTAL VERSION

This version, which has also the same G65 internal parts as the other G65 meters, is standard equipped with magnet coupling and RF1-Index box.

Dimensions and Technical Data

Ту	pe	Nozzle Type	Q min m³/h	Qmax m³/h	Vol. dm ³	Pmax bar	Flange DN	a mm	b mm	c mm	d mm	h1 mm	h mm	Weight kg
G	65	Welded	0.65	100	55	0.5	80	680	654	212	432	400	626	69



G65 horizontal version

OPTIONS

On request the following options are possible

- » AMR/AMI solution: Totaliser pre-equipped with a Cyble target
- » Thermowell (second one for reference measuments on special request)
- » Other flange dimensions
- » Pressure tapping point
- » Retrofittable Low Frequency (LF) transmitter in different versions (Cable, Binder plug)

Information to be specified when ordering:

- » Nature of gas
- » Measuring range (G65 or G100)
- » Specific marking (serial number, customer logo, bar code)
- » Maximum working pressure
- » Version (horizontal or vertical)
- » Meter interaxis and connection type
- » Accessories and options



Our company is the world's leading provider of smart metering, data collection and utility software systems, with over 8,000 utilities worldwide relying on our technology to optimize the delivery and use of energy and water.

To realize your smarter energy and water future, start here: www.itron.com

For more information, contact your local sales representative or agency:

ITRON GmbH

Hardeckstraße 2 D-76185 Karlsruhe Germany

Phone: +49-721 5981 0 **Fax:** +49-721 5981 189